PUF-Based Authentication Protocols

The simplest mechanisms called *challenge-response entity authentication* exchange cleartext bitstrings directly, i.e., no cryptographic primitives are used

A PUF whose inputs and outputs can be accessed directly is said to have *unprotected interfaces*

Prover (token *ht_i* with ID_i) Verifier (server) Enrollmen • (c_j, r_j) with $j \in [1...n]$ and $c_j \leftarrow TRNG()$ $r_i = PUF(c_i)$ $(c_i, r_i) \rightarrow \text{DB}[\text{ID}_i]$ (Server gens. challenges c_i and stores CRPs in DB[ID_i]) ID_i $\text{DB}[ID_i] \rightarrow (c_n, r_n)$ Authentication (Server selects c_n) c_n n = n - 1 $r'_n = PUF(c_n)$ (CRP is deleted from DB) (PUF generates response r'_n with errors) r'_n $HD_{\text{intra}}(r_n, r'_n) \stackrel{?}{\leq} \varepsilon$ Accept if match has HD_{intra} less than noise margin ε

Protocol 1: Strong PUF with Unprotected Interface

• Enrollment: In a secure environment between token, *A* and verifier, *B* Verifier *B* generates a sequence of randomly-chosen challenges, *c_i*, which are applied to token *A* and applied to the PUF

The PUF responses, r_i are recorded in a secure database as challenge-response pairs, crp_i , along with a unique identifier, ht_{ID} for the token

• Authentication: In the field

The token A requests authentication by transmitting ID, ht_{ID} , to the verifier B

Verifier B selects challenge(s) from DB using ht_{ID} and transmits to fielded token

Token A applies c_i to the PUF to generate r_i ', which is transmitted to B

B compares r_i with r_i and *accepts* if they match within tolerance, HD_{intra}

Verifier *B* removes the crp_i from DB as a countermeasure to replay attacks

Protocol 1: Strong PUF with Unprotected Interface

NOTE: The ID transfer step is optional and, instead, *exhaustive search* of the DB can be carried out, as a mechanism to make it **privacy preserving**

Benefits:

It is simple to implement and is very lightweight for the token

The **inability** of the PUF to precisely reproduce the response r_i makes it necessary to implement a *error-tolerant matching scheme* with $HD_{intra} > 0$

Drawbacks:

Large values of HD_{intra} increase the chance of impersonation, and act to reduce the strength of the authentication scheme

A large number of *CRPs* must be recorded during enrollment This increases the storage requirements for the verifier, since the *worst-case usage scenario* must be accommodated

Or requires periodic *re-enrollment* at the secure facility

Protocol 1: Strong PUF with Unprotected Interface Drawbacks:

The protocol lacks resistance to *denial of service* attacks, whereby adversaries purposely deplete the server database

It lacks mutual authentication

It is susceptible to model-building attacks, and therefore is secure only when a *truely strong PUF* is used

A growing list of proposed protocols address these short-coming by incorporating **cryptographic primitives** on the prover and verifier side

The inclusion of cryptographic primitives enable significant improvements to the security properties of the protocols

And additionally enable *mutual authentication* and more efficient methods to *preserve privacy*

Prover (token <i>ht_i</i> with ID _i)		Verifier (server)	
$r_j = PUF(Hash(c_j))$ (one-time interface provides access to unprotected output of PUF)	$\begin{array}{c} c_{j} \\ \hline r_{j} \\ \hline c_{j}, \text{hd}_{j} \end{array}$	$c_j \leftarrow TRNG()$ (Server gens. challenges c_j) $hd_j = GEN(r_j)$ (Server computes helper data hd_j)	Enrollment
$r'_{j} = Hash(Rep(PUF(Hash(c_{j})), hd_{j}))$ (PUF generates response which is error- corrected by <i>Rep</i> using helper data <i>h</i>	- r'.	(c_j, r'_j, hd_j) with $j \in [1n]$ (Server stores tuples in DB[ID _i])	En
. Gassend, D. E. Clarke, M. van Dijk, S. Devadas, "Controlled Physical Random Functions", <i>Conference on Computer Security Applications</i> , 2002, pp. 149-160.	$\xrightarrow{ID_i}$	$DB[ID_i] \rightarrow (c_n, r_n, hd_n)$ (Server selects c_n) $n = n - 1$ (tuple is deleted from DB)	tication
$r'_{n} = Hash(Rep(PUF(Hash(c_{n}))), hd_{n})$ (PUF generates response which is error- corrected by <i>Rep</i> using helper data <i>h</i>	r'	$r'_n \stackrel{?}{=} r_n$ (Accept if match)	Authentication

Protocol 2: Controlled PUF

The hash of the challenge prevents *chosen-challenge* attacks This is true because the hash is a one-way-function (OWF), which makes it *computationally infeasible* to control the bits applied to the PUF inputs

Similarly, by hashing the output of the PUF, correlations that may exist among different challenges are obfuscated

This increasing the difficulty of model-building even further

The main drawback of using a OWF on the PUF responses as shown is a requirement that the responses from the PUF be error-free

This is true because even a single bit flip error in the PUF's response changes a large number of bits in the output of the OWF (**avalanche effect**)

The functions *Gen* and *Rep* are responsible for error-correcting the response, using algorithms that were described earlier

Protocol 3: Reverse Fuzzy Extractor

Reversed secure sketching is designed to address authentication in resource-constrained environments

The protocol uses the *syndrome technique* for error correction but reverses the roles of the prover and verifier

Here, the prover (resource-constrained token) performs the lighter-weight *Gen* procedure while the verifier (server) performs the compute-intensive *Rep* procedure.

Note that *sketch* produces a bitstring with *bit flip errors* every time it is executed on the token

In order to authenticate, the verifier is required to *correct the original bitstring* stored during enrollment to match each of the regenerated bitstrings

This requires helper data produced by the token to be is transmitted to the verifier

Prover (token <i>ht_i</i> with)	ID _i)	Verifier (server)
$PUF_{i} \rightarrow r'_{i}$ (PUF produces r'_{i}) $nd_{i} = r'_{i} \bullet H^{T}$	and C. Wachsmann, "Re	zenbeisser, R. Maes, R. Peeters, AR. Sadeghi, I. Verbauwhede, everse Fuzzy Extractors: Enabling Lightweight Mutual Authentication ", Vol. 7397 of Lecture Notes in Computer Science, 2012, pp. 374-38
$d_{i} = r_{i} \bullet H$ (Helper data hd_{i} computed) $e_{1} \leftarrow TRNG()$ (Nonce n_{1} generated)	$ID_i, \operatorname{hd}_i, n_1$	$DB[ID_i] \rightarrow r_i$ (Server looks up r_i) $r''_i = Rep(r_i, hd_i)$ (And error corrects it to r''_i)
$h(ID_i, hd_i, r'_i, n_1, n_2) \stackrel{?}{=} m_1$ (Accept if match, else abort) $h_2 = h(ID_i, r'_i, n_2)$ (Unkeyed hash of protocol vals)	$\underbrace{\begin{array}{c}m_1, n_2\\m_2\end{array}}^{m_1, n_2}$	$r''_{i} = \operatorname{Rep}(r_{i}, \operatorname{hd}_{i})$ (And error corrects it to r''_{i}) $n_{2} \leftarrow TRNG()$ (Nonce n_{2} generated) $m_{1} = h(ID_{i}, \operatorname{hd}_{i}, r''_{i}, n_{1}, n_{2})$ (Unkeyed hash of protocol vals) $h(ID_{i}, r''_{i}, n_{2}) \stackrel{?}{=} m_{2}$ (Accept if match, else abort)

Although not shown, enrollment involves the verifier generating challenges and storing the PUF responses r_i for ht_i in a secure database

Protocol 3: Reverse Fuzzy Extractor

Here, only a single CRP is stored for each token, which is indexed by ID_i in the server's database, and then the interface is **permanently disabled** on the token

The authentication process begins with the token on the left generating the bitstring response again as r'_i

 r'_i is then multiplied by the parity-check matrix $\mathbf{H}^{\mathbf{T}}$ of the syndrome-based linear block code to produce the helper data hd_i

A random number generator is used to produce nonce n_1 that is exchanged with the verifier as a mechanism to prevent replay attacks

The tuple ID_i , hd_i and n_1 is transmitted over an unsecured channel to the verifier

The verifier looks up the response bitstring r_i generated by this token during enrollment in the secure database

Protocol 3: Reverse Fuzzy Extractor

It then invokes the *Rep* routine of the secure sketch error correction algorithm with r_i and the transmitted helper data hd_i

If the r'_i and hd_i are within the error-correcting capabilities of the secure sketch algorithm, the output r''_i of *Rep* will match the r'_i generated by the token

A second nonce, n_2 , is generated to enable **mutual authentication**

The server computes a *hash* of the ID_i , helper data hd_i , the regenerated response bitstring r''_i and both nonces n_1 and n_2 to produce m_1

The hash m_1 conveys to the token that the server has knowledge of the response r'_i for server authentication

The same process is carried out by the token but using its own version of r'_i and comparing the output to the transmitted m_1

If r'_i equals r''_i , and the token *accepts*, otherwise server authentication fails

Protocol 3: Reverse Fuzzy Extractor The token then demonstrates knowledge of r'_i by hashing it with its ID_i and nonce n_2 and transmitting the result m_2 to the server The server then authenticates the token (*token authentication*) using a similar process by comparing its result with m_2 Note that the *helper data* in this scheme changes from one run of the protocol to the

next This is true b/c the number and position of the bit flip errors will likely be differ-

This is true b/c the number and position of the bit flip errors will likely be different for each regeneration

Helper data leaks some information about the response r_i , as discussed previously in relation to *fuzzy extractors*

Further, variations in the helper data string may reveal additional information that the adversary can use in attack models



Protocol 4: Slender PUF Protocol

Majzoobi et al. proposed an authentication protocol based on *compact models* and *substring matching*

A significant benefit of their protocol is that it eliminates **all types** of cryptographic functions on the token, including *hashing* and *error correction functions* Therefore, it is well suited for for resource-constrained environments

The proposed protocol is demonstrated using a 4-XOR arbiter PUF

The enrollment process involves building *compact models* of the arbiter PUFs using a one-time interface with *direct control/access* over the PUF inputs and outputs A compact model is a mathematical representation similar to what an adversary would construct when model-building the PUF

The benefit of storing the compact models is the ability to estimate the response of the 4-XOR Arbiter PUF for **any arbitrary challenge**

Protocol 4: Slender PUF Protocol

This capability is *required* in the proposed protocol because the challenge is composed of two parts

- One part generated by the prover
- One part generated by the verifier (using TRNGs)

This 'on-the-fly' random challenge generation requires the verifier to generate a 'simulated' PUF response from the compact model

And the response **MUST** closely matches that produced by the actual PUF on the token

The token's contribution to the concatenated challenge makes it impossible for an adversary to carry out a *chosen-challenge* attack

A third feature of the protocol relates to the manner in which authentication is performed

A *seeded LFSR* is used to generate a sequence of challenges that are applied to the 4-XOR Arbiter PUF to produce a response bitstring

Protocol 4: Slender PUF Protocol

The prover then selects a **fixed length substring randomly** from PUF-generated response bitstring and transmits it to the verifier

The verifier authenticates the token *if it can find the substring* (within a predefined noise tolerance) in the compact model estimate of the response bitstring

Revealing *only part of the response bitstring* adds again to the difficulty of modelbuilding

The **compact model** is built during enrollment in a secure environment A sequence of CRPs applied to the individual arbiter PUFs, which are accessible only during enrollment

The access mechanism is then disabled by blowing fuses

Prover (token <i>ht_i</i> with ID _i)		Verifier (server)	
$r_j \leftarrow PUF(c_j)$	$\xleftarrow{c_j}{r_j}$	$c_j \leftarrow TRNG()$ {PUF Model} built with $j \in [1n]$	
$c_{P} \leftarrow TRNG()$	<i>c_V</i>	$c_V \leftarrow TRNG()$ (Verifier generates 1/2 of challenge)	
(Prover generates 1/2 of challenge) $r \leftarrow PUF(c_V \parallel c_P)$ (Concatenate challenges and generate a	Protocol: A Lightweig sium on Security and	tami, F. Koushanfar, D. S. Wallach, and S. Devadas, "Slender PUF ght, Robust, and Secure Authentication by Substring Matching", <i>Symp</i> <i>Privacy Workshop</i> , 2012, pp. 33-44.	
<i>i</i> ← <i>TRNG</i> () (Randomly select an index <i>i</i> < <i>r</i>) <i>r'</i> ← Substring(<i>r</i> , <i>i</i>) (Select substring from <i>r'</i> , wrapping to of <i>r</i> if needed)	<i>e e</i> ,		
	$\xrightarrow{c_P, r'}$	$r'' \leftarrow \{\text{PUF Model}\}(c_V \parallel c_P)$ (Compute response from compact mode $HD_{\text{intra}}(r', \text{Substring}(r'')) \stackrel{?}{<} \varepsilon$ (Accept if r' found in r" with HD _{intra} less than noise margin ε)	

Protocol 4: Slender PUF Protocol

Authentication begins with the generation of c_V and c_P by the verifier and prover These are concatenated and applied to the PUF to produce response r

A random index *i* is then generated that serves as the *starting index* into bitstring *r* for extraction of a substring *r*', which is returned to the verifier along with challenge c_P

The verifier uses the compact model to generate an estimate of the PUF response r" using the same concatenated challenge $(c_V | c_P)$

Authentication succeeds if the verifier can locate the substring r' as a substring in r'' within an error tolerance of ε

Drawback: The level of model-to-hardware-correlation attained in the compact model *must be very high* and *may require considerable time and effort* at enrollment

Note PUFs that are easily modeled simplifies the development of compact models But they also represents somewhat of a contradiction to their required resilience to model-building attacks **Protocol 5: A Privacy-Preserving, Mutual Authentication Protocol** Aysu et al. proposed and implemented a *privacy-preserving* and *mutual* PUF-based authentication protocol for resource-constrained environments

They use the 'reverse fuzzy extractor' approach described above

The protocol ensures that an adversary is **not able** to identify or trace the tokens, even if the adversary reads out the contents of the token's non-volatile memory

The protocol is designed to minimize the functional operations that are to be carried out by the token

But given the privacy goal, the protocol requires the token to implement 4 cryptographic primitives

- The *Gen* operation of the fuzzy extractor algorithm
- A symmetric encryption algorithm *Enc*
- A random number generator *TRNG*
- A pseudo-random function PRF



Protocol 5: A Privacy-Preserving, Mutual Authentication Protocol Moreover, the token makes use of an NVM to store information between authentications, in particular, a secret key sk_1 and a PUF challenge c_1

However, the protocol is designed such that *leakage of this stored information* **cannot** be used by an adversary to impersonate the token

- The stored challenge is used to allow the token to reproduce the PUF response
- The secret key is used to encrypt helper data produced by the fuzzy extractor's *Gen* operation on the token

The *encryption* of the helper data prevents the adversary from reverse engineering the helper data in an attempt to learn the PUF response to the NVM-stored challenge c_1

Another feature of the protocol is a novel *key update mechanism* The key stored on the token and in the server's database is updated after each successful authentication by using a new CRP for the PUF (*chained*)

A *copy* of the state information to be replaced is maintained as a countermeasure to de-synchronization, and subsequent denial-of-service, attacks

Protocol 5: A Privacy-Preserving, Mutual Authentication Protocol The Enrollment operation is carried out in a secure environment, as usual

The server generates a secret key sk_1 and a challenge c_1 that is stored in NVM on the token

The token generates a response r_1 from the PUF and provides it to the server through a one-time interface

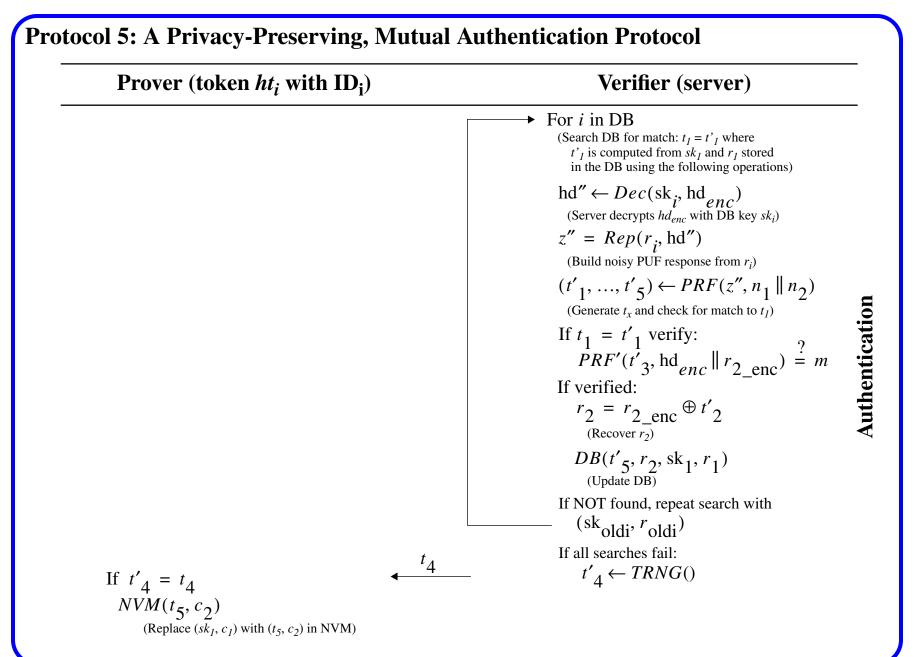
The server stores **two copies** of the sk_1 and r_1 in its secure database

The combination of sk_1 and r_1 is used to derive an ID for the token, as discussed later

Prover (token ht _i	with ID _i)	Verifier (server)
$NVM_{write}(sk_1, c_1)$ $r_1 \leftarrow PUF(c_1)$	sk_1, c_1	$(sk_1, c_1) \leftarrow TRNG()$ (Verifier generates secret key, sk_1 , and PUF challenge c_1) $DB(sk_1, r_1, sk_1, r_1)$ (Server stores two copies for DB[ID _i])

(3/24/18)

Protocol 5: A Privacy-Preserving, Mutual Authentication Protocol Verifier (server) Prover (token *ht_i* with ID_i) $DB(sk_1, r_1, sk_{old}, r_{old})$ $NVM{ sk_1, c_1 }$ (Token has available sk_1 and challenge c_1) ⁿ1 $n_1 \leftarrow TRNG()$ (Server generates nonce n_1) $r'_1 \leftarrow PUF(c_1)$ (PUF regenerates r'_1 using stored c_1) $(z'_1, \operatorname{hd}) \leftarrow Gen(r'_1)$ A. Aysu, E. Gulcan, D. Moriyama, P. Schaumont, and M. Yung, (Token distills entropy to z'_{1} and gens helper data h) "End-to-end Design of a PUF-based Privacy Preserving Authentication Protocol", CHES, 2015. $hd_{enc} = Enc(sk_1, hd)$ Authentication (Token encrypts h with stored key sk) $n_2 \leftarrow TRNG()$ (Token generates nonce n_2) $(t_1, ..., t_5) = PRF(z'_1, n_1 || n_2)$ (PUF-keyed pseudo-random-function of nonces to produce a set of keys t_x) $c_2 \leftarrow TRNG()$ (Token generates challenge c_2) $r_2 \leftarrow PUF(c_2)$ (PUF regenerates r_2 for next authentication) $r_{2_enc} = r_2 \oplus t_2$ (Token XOR encrypts r_2 with t_2) $m = PRF'(t_3, \operatorname{hd}_{enc} || r_2 \operatorname{enc})$ (Token computes MAC on encrypted values using t_3) $hd_{enc}, n_2, t_1, r_{2}$ enc, *m* to verifier



Protocol 5: A Privacy-Preserving, Mutual Authentication Protocol The server authentication process is as follows:

- Generate a nonce n_1 , which is transmitted to the token
- The token's challenge c_1 is read from the NVM and used to generate a noisy PUF response r'_1
- The *Gen* component of the fuzzy extractor produces z'_1 (an entropy distilled version of r'_1) and helper data *hd*
- Helper data hd is encrypted using the key sk_1 from the NVM to produce hd_{enc}
- The token then generates a nonce n_2
- The PUF-generated key z'₁ and the concatenated nonces (n₁||n₂) are used as input to a pseudo-random function *PRF* to produce a set of unique values t₁ through t₅
 These are used as an *ID*, *keys* and *challenges* in the remaining steps of the protocol



Protocol 5: A Privacy-Preserving, Mutual Authentication Protocol

• A second response r_2 is obtained from the PUF using a new randomly generated challenge c_2

This will serve as the *chained* key for the next authentication (assuming this one succeeds)

- It is XOR-encrypted as r_{2_enc} for secure transmission to the server
- *PRF*' is then used to compute a MAC *m* using t₃ as the key, over the concatenated, encrypted helper data and new key (*hd_{enc}*||*r_{2_enc}*)
 This will allow the server to check the integrity of *hd_{enc}* and *r_{2_enc}*
- The encrypted values hd_{enc} and r_{2_enc} plus n_2 , t_1 and m are transmitted to the server The nonce n_2 , as usual, introduces 'freshness' in the exchange, preventing replay attacks
- The ID t_1 is the target of a search in the server database during the server side execution of the protocol

Protocol 5: A Privacy-Preserving, Mutual Authentication Protocol

The verifier process:

- The server does an exhaustive search of the database, carrying out the following operations for each entry in the DB
 - Decrypt helper data hd_{enc} using the current DB-stored sk_i to produce hd"
 - Construct z" using the fuzzy extractor's *Rep* procedure and helper data *hd*"
 - Compute t'_1 through t'_5 from $PRF(z'', n_1||n_2)$ and compare token generated value t_1 with t'_1

If a match is found, then the server verifies that the token's MAC *m* matches the $PRF'(t'_3, h_{enc} || r_{2 enc})$ computed by the server

If they match, then the token's PUF-generated key r_2 is recovered using $(r_{2_enc}$ XOR $t'_2)$,

And the database is updated by replacing $(sk_1, r_1, sk_{old}, r_{old})$ with (t'_5, r_2, sk_1, r_1)

Protocol 5: A Privacy-Preserving, Mutual Authentication Protocol

If the exhaustive search fails, then the entire process is repeated using (sk_{oldi} , r_{oldi})

If both searches fail, the server generates a random t'_4 (which guarantees *fail-ure* when the token authenticates)

Otherwise, the t'_4 produced from a match during the first or second search is transmitted to the token

The token compares its t_4 with the received t'_4

If they match, the token updates its NVM replacing (sk_1, c_1) with (t_5, c_2)

Otherwise, the old values are retained

Protocol 5: A Privacy-Preserving, Mutual Authentication Protocol Note that the old values are needed for *de-synchronization attacks* where the adversary prevents the last step, i.e., the proper transmission of t'_4 from server to token

In such cases, the server has authenticated the token and has committed the update to the DB with (t'_5, r_2, sk_1, r_1) but the token fails to authenticate the server So the token *retains* its **old NVM values** (sk_1, c_1)

In a subsequent authentication, the first search process fails to find the t'_5 , r_2 components but the *second search will succeed* in finding sk_1 , r_1

This allows the token and server to *re-synchronize*

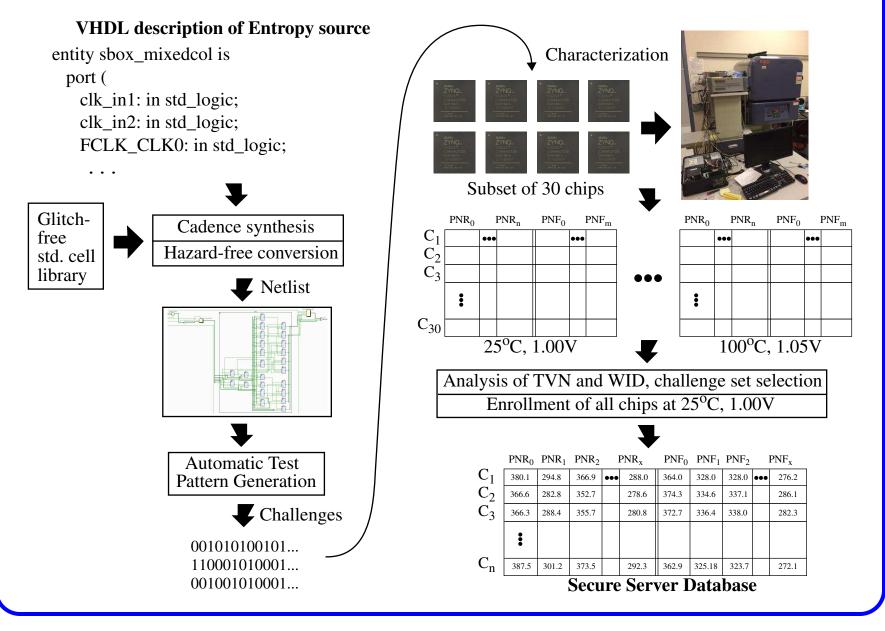
The **encryption** of the helper data *hd*, as mentioned, prevents the adversary from repeatedly attempting authentication to obtain multiple copies of the helper data And then using them to reverse engineer the PUF's secret

Note that encryption does not prevent the adversary from manipulating the helper data, and carrying out denial-of-service attacks, so MAC is needed

Protocol 5: A Privacy-Preserving, Mutual Authentication Protocol The <i>weakest part</i> of the algorithm is the <i>very limited amount</i> of PUF response infor- mation maintained by the server, i.e, effectively only one PUF response
Circuit countermeasures must be used to prevent the PUF response from being extracted from the token using, e.g., DPA
If, for example, the token's z'_{l} is extracted, a clone that impersonates the token can be easily constructed (one that does not even need to embed a PUF) And once it authenticates successfully the first time, the authentic token is
barred forever from succeeding (denial-of-service) The very limited amount of PUF response information stored on the server, makes it
vulnerable to this type of <i>de-synchronization attack</i> Other issues relate to the requirement for NVM and the <i>not-so-light-weight</i> encryp-

tion function, which work against the low-cost, resource-constrained objective

Protocol 6: Enrollment Operations for HELP Authentication Protocol



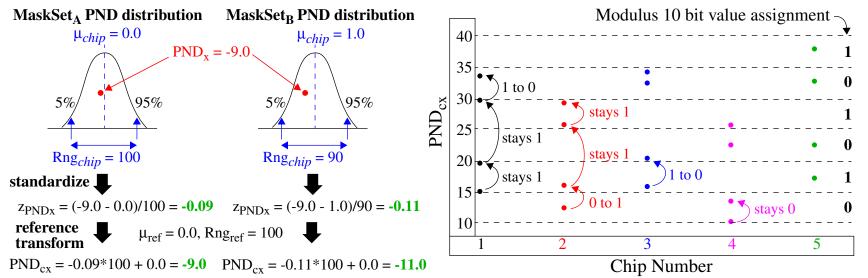
Protocol 6: HELP Distribution Effect

Storing *x* PNR and PNF per token allows x^2 PNDs to be created

Distribution Effect + Path-Select-Masks make x^2 a much larger exponential

Group processing by TVCOMP makes it possible for one PND to generate up to 100 or more different PND_c , each with nearly equal probability of producing 0 or 1 The bit value produced by a PND_c is *impossible* to predict without knowing the

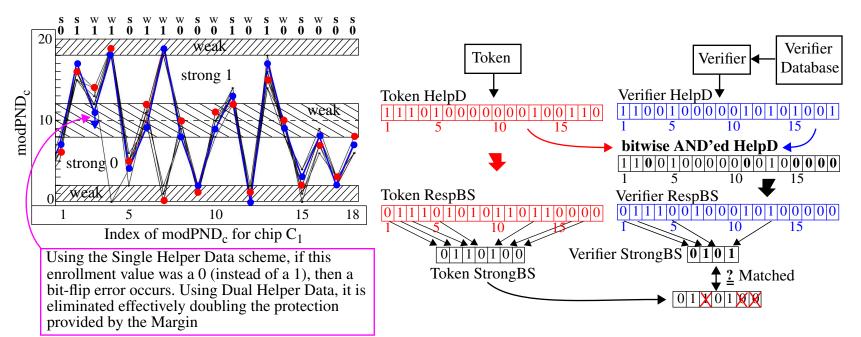
values of the other 2047 PND used in the bitstring generation process



TVComp's group processing yields PND_{cx} of -9.0 and -11.0, dependent on which PND are selected by the *Path-Select-Masks*

Protocol 6: HELP Authentication Protocol: Dual Helper Data Algorithm

The Dual Helper Data method can be used to improve reliability for authentication when both the token and server maintain *shared secrets*



Dual Helper Data extends the Single Helper Data method described earlier for HELP Here, both the **token AND server** generate helper data, with the server's helper data derived from modPND_{co} computed from the PN stored in the secure DB

The helper data bitstrings are bitwise AND'ed and used to double the effectiveness of the Margin technique

Prover (token ht _i with H	D _i)	Verifier (server)		
$\{PN_j\} = PUF(\{c_k\})$	$\underbrace{\{c_k\}}_{\{\text{PN}_j\}}$	$\{c_k\} \leftarrow \text{Server}$ $\text{ID}_i \leftarrow \text{ServerGenID}()$ $\text{DB}[\text{ID}_i] \leftarrow (\{\text{PN}_j\})$	ID Phase	Rnrollment
$\{PN_y\} = PUF(\{c_x\})$	$\underbrace{\{c_x\}}_{\{\text{PN}_y\}}$	SelectATPG(ID _i) \rightarrow { c_x] DB[ID _i] \leftarrow ({ c_x , PN _y })	Authen Phase	Lound Lound
ID Phase $1 \leftarrow \text{TRNG}()$ $a \leftarrow n_1 \oplus n_2$ Mod, $S, \mu_{\text{ref}}, \text{Rng}_{\text{ref}}, \text{Mar.}) \leftarrow \text{SelParam}$	$(m) \xrightarrow{n_2} \\ n_1 \\ c_k\}, \{O_k\}$	$n_{2} \leftarrow \text{TRNG}()$ $\{c_{k}\} \leftarrow \text{Server}$ $\{O_{k}\} \leftarrow \text{Server}$		Athouting tion
$mPNDco'_{j} \leftarrow AP(PUF(\{c_k\}), S, \mu_{ref})$ $mPNDco'_{j} \leftarrow SHBG(\{mPNDco'_{j}\}, Mar.)$	$f_{r}, \operatorname{Rng}_{\operatorname{ref}}, \operatorname{Mod}, O_k)$ $\underbrace{\operatorname{bss'}, \operatorname{h'}}_{\bullet}$	(Mod, S, μ_{ref} , Rng _{ref} , Ma		
If match is found, proceed to <i>verifier authentication</i>		$\{p_j\}_i \leftarrow AP(\{PN_j\}_i, S, \mu_{ref}, S) \leftarrow DHBG(\{mPNDco_j\}_i, N\}$	$\operatorname{Rng}_{\operatorname{ref}}, \operatorname{Mod}, O_k$	_)

Protocol 6: HELP Authentication ProtocolIn ID Phase of enrollment, automatic test pattern generation (ATPG) is used to selecta set of test vector sequences, $\{c_k\}$ These are used as a common set of challenges for all tokens in the ID phaseThe number of vectors depends on the security requirements regarding privacyThe sbox-mixedcol functional unit produces 40 PNs on average per 2-vectorsequenceTherefore, a set of 1000 vectors would produce approx. 40K timing values

The common challenges are transmitted to the token in a secure environment during enrollment and applied to PUF

The token generated PN are transmitted to the verifier, annotated as $\{PN_j\}$ in the figure

The verifier generates an internal identifier ID_i for each token using *VerifierGenID()* and stores the set $\{PN_i\}$ under ID_i in the secure database

A similar process is carried out during the **Authen Phase** of enrollment except that a *token-specific* set of ATPG-generated challenges are selected via $SelectATPG(ID_i)$)

The number of testable paths in *sbox-mixedcol* is approx. 8 million paths, making it possible to create minimally overlapping sets for each token Some overlap is desirable for privacy reasons as discussed below

Although the task of generating 2-vector sequences for **all paths** is difficult, it is practical to use ATPG to target random subsets of paths

The set of PNs, $\{PN_y\}$, generated in the Authen Phase are also stored, along with the challenge vectors that are used, in the secure database under ID_i

The fielded token authenticates using a 2 or optionally, a 3-phase process

- Phase 1 is token identification (TokenID) (can also serve as token authentication)
- Phase 2 is *verifier authentication* (VerifierAuthen)
- Phase 3 is optionally *token authentication* (TokenAuthen)

The **ID** phase phase is shown in the graphical illustration of the protocol The other two phases are nearly identical, with differences as noted below

The server generates and transmits nonce n_2 to the token

Note that token can initiate authentication by sending a 'request to authenticate' which is not shown

The token generates and transmits nonce n_1 to the server

They both compute $m = (n_1 \text{ XOR } n_2)$

The server selects a set of challenges $\{c_k\}$ and (optionally) computes a set of *Offsets*, $\{O_k\}$

Both are transmitted to the token

Note that the selected challenges are typically only a subset of those applied during enrollment

They both compute *SelParam(m)* to obtain a set of HELP parameters *Mod*, *S*, μ_{ref} , *Rng_{ref}* and *Mar*. using bit-fields from *m*

The parameter *S* represents the two LFSR seed parameters for HELP, which are derived directly from bit-fields in *m*

The remaining parameters are derived using a *lookup-table* operation as a means of constraining them to specific ranges

For example, *Mod*(ulus) is lower bounded by the *Mar*(gin) and is constrained to be an even number typically less than 24

Similarly, μ_{ref} and Rng_{ref} parameters are constrained to a range of fixed-point values determined from the range of values observed during characterization

The HELP operations discussed in earlier screen casts are then applied:

- The challenges $\{c_k\}$ generate timing values $\{PN'_j\}$ from the PUF given as $PUF(\{c_k\}$
- *PNDiff*, *TVComp*, (optionally) *Offset* and *Modulus* operations are applied to the {*PN*'_{*j*}} to generate the set {*mPNDco*'_{*j*}} given as ApplyParameters (**AP**)
- Bitstring generation using the *SingleHelperData* scheme (*SHBG*) is then performed by the token using the Margining process
 SHBG returns both a *strong* bitstring *bss* and a helper data bitstring *h*, which are both transmitted to the verifier
- The verifier carries out an exhaustive search process by applying AP to each of its stored token data sets {PN_j}_i using the same parameters
 However the DualHelperData scheme, denoted DHBG, is used instead

DHBG modifies the token's bitstring bss' to bss" and simultaneously generates the verifier's strong bitstring bss for the current token The verifier then compares bss with bss" and authenticates if a match occurs

Note that this is a compute-intensive operation for large databases because AP and DHBG must be applied to each stored $\{PN_i\}_i$ in the database

However, the search operation can be carried out in parallel on multiple CPUs given the independence of the operations

As indicated, the search terminates when a match is found or the database is exhausted

- In the latter case, authentication terminates with failure at the end of the **TokenID** Therefore, the **TokenID** also serves as a gateway that prevents an adversary from depleting a token's CRPs on the verifier in a denial-of-service attack
- In the former case, the *ID_i* of the matching verifier data set is passed to VerifierAuthen

Here, the same process is carried out except the token and verifier roles are reversed and the search process is omitted

Also, the challenges used in the **TokenID** can be re-used and only *SelParam* run using two new nonces $(n_3 \text{ XOR } n_4)$

Protocol 6: HELP Authentication Protocol The optional **TokenAuthen** is similar to **TokenID** in that the token is again authenticating to the verifier Here, a 'token specific' set of challenges $\{c_x\}$ are used, and again the search process is omitted

Note that token privacy is preserved in the **TokenID** because, with high probability, the transmitted information *bss*' and *h*' will be different for each authentication This is true because of the diversity of the parameter space provided by the *Mod*, S, μ_{ref} , Rng_{ref} , *Margin* parameters

This diversity is exponentially increased by the *Path-Select-Mask* and *Distribution Effect* discussed earlier

Moreover, by creating overlap in the challenges used by different tokens in the **TokenAuthen** phase, tracking is prevented in this phase as well